## Daily Trading Bites I Commodity I





$\triangleright$	In the bullions complex, Gold prices witnessed robust momentum
	on Friday where prices recorded the high of 59461 and low of
	58143 to settle with the gains of nearly 2.50%.

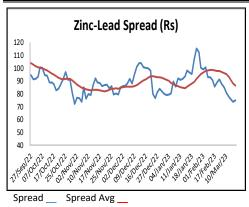
- ➤ On the technical front, Gold prices have been holding above the 20-day moving average since last two trading sessions. It will act as key support in the medium term which is placed near 56000 levels.
- The RSI (14) on daily chart has climbed near 70 mark which signals that counter has gained momentum on the higher side. The next leg of rally is likely to push Gold prices beyond 60000 levels.
- We remain bullish on Gold and expect prices to trade higher throughout the day. As a result, we advocate traders to buy on dips in the counter for the targets of 60000 to 60500 levels.

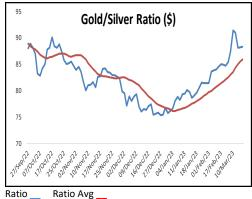
MCX							
Commodity	Expiry	Close (Rs)	Change	% Change			
GOLD	05 APR 2023	59383	1377	2.37			
SILVER	05 MAY 2023	68501	1970	2.96			
CRUDEOIL	19 APR 2023	5584	-164	-2.85			
NATURALGAS	28 MAR 2023	197.3	-13	-6.18			
COPPER	31 MAR 2023	754.75	3.45	0.46			
NICKEL	31 MAR 2023	2022.5	20	1			
ALUMINIUM	31 MAR 2023	203.5	-0.1	-0.05			
LEAD	31 MAR 2023	182.45	0.95	0.52			
ZINC	31 MAR 2023	257.45	2.05	0.8			

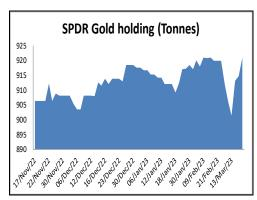
NCDEX							
Commodity	Expiry	Close (Rs)	Change	% Change			
GUARGUM5	20 APR 2023	11410	-387	-3.28			
GUARSEED10	20 APR 2023	5500	-139	-2.46			
CASTOR	20 APR 2023	6278	-84	-1.32			
COCUDAKL		2633	38	1.46			
JEERAUNJHA		32270					
TMCFGRNZM	20 APR 2023	6726	-50	-0.74			

GLOBAL							
Exchange	Commodity	Close (\$)	Change	% Change			
Comex	Gold	1,925.00	2.00	0.10%			
Comex	Silver	21.87	0.18	0.83%			
Nymex	Crude Oil WTI	68.28	-0.07	-0.10%			
ICE	Brent Oil	74.67	0.02	0.03%			
Nymex	Natural Gas	2.50	-0.03	-1.15%			
LME	Copper	3.89	0.02	0.49%			
LME	Nickel	23,498.00	495.00	2.15%			
LME	Aluminium	2,292.50	7.50	0.33%			
LME	Lead	#N/A	#N/A	#N/A			
LME	Zinc	2,873.00	10.00	0.35%			

l oday's Actionable							
Commodity	Expiry	Action	Entry	Target	Stop loss		
CRUDEOIL	Mar	Sell	Around 5500	5200	5650		
GOLD	Apr	Buy	Around 59200	60000	58800		
COPPER	Mar	Buy	Around 755	770	745		








## Daily Trading Bites I Commodity I



	ECONOMIC DATA & EVENTS								
TIME(IST)	COUNTRY	DATA & EVENTS	ACTUAL	FORECAST	PREVIOUS				
3:30 PM	EUR	CPI (YoY) (Feb)		8.50%	8.50%				
6:45 PM	USD	Industrial Production (MoM) (Feb)		0.20%	0.00%				
-	-	-		-	-				
-	-	-		-	-				
-	-	-		-	-				
-	-	•		-	-				

DAILY PIVOT LEVELS							
Symbol	Expiry	LTP	S2	<b>S</b> 1	Pivot	R1	R2
GOLD	INTL. SPOT (\$)	1971	1953	1962	1976	1985	1999
GOLD	05 APR 2023	59383	57678	58530	58996	59848	60314
SILVER	INTL. SPOT (\$)	22.27	21.92	22.10	22.38	22.56	22.84
SILVER	05 MAY 2023	68501	66364	67433	68071	69140	69778
CRUDEOIL	19 APR 2023	5584	5265	5425	5615	5775	5965
NATURALGAS	28 MAR 2023	197.3	185.5	191.4	200.5	206.4	215.5
COPPER	31 MAR 2023	754.8	747.3	751.0	755.0	758.8	762.8
NICKEL	31 MAR 2023	2022.5	674.2	1348.3	674.2	1348.3	674.2
ALUMINIUM	31 MAR 2023	203.5	200.7	202.1	204.3	205.7	207.9
LEAD	31 MAR 2023	182.5	181.1	181.8	182.2	182.9	183.4
ZINC	31 MAR 2023	257.5	255.4	256.4	257.8	258.9	260.3
			#VALUE!	#VALUE!	#VALUE!	#VALUE!	#VALUE!
MENTHAOIL	31 MAR 2023	1003.9	996.9	1000.4	1004.6	1008.1	1012.3
GUARGUM5	20 APR 2023	11510	11295	11402	11499	11606	11703
GUARGUM5	19 MAY 2023	11675	11439	11557	11631	11749	11823
GUARSEED10	20 APR 2023	5531	5443	5487	5528	5572	5613
GUARSEED10	19 MAY 2023	5605	5518	5562	5591	5635	5664
COCUDAKL	20 APR 2023	2674	2598	2636	2666	2704	2734
COCUDAKL	19 MAY 2023	2688	2623	2655	2684	2716	2745
JEERAUNJHA	20 APR 2023	33180	31577	32378	32902	33703	34227
JEERAUNJHA	19 MAY 2023	33505	32288	32897	33298	33907	34308
TMCFGRNZM	18 APR 2023	6716	6609	6663	6721	6775	6833
TMCFGRNZM	18 MAY 2023	6798	6739	6769	6809	6839	6879



## Daily Trading Bites I Commodity I



## Disclaimer

Analyst Certification: The research analyst and author of this report, hereby certify that the views expressed in this research report accurately reflect our personal views about the subject securities, issuers, products, sectors or industries. It is also certified that no part of the compensation of the analyst(s) was, is, or will be directly or indirectly related to the inclusion of specific recommendations or views in this research. The analyst(s), principally responsible for the preparation of this research report, receives compensation based on overall revenues of the company (Way2Wealth Brokers Private Limited, hereinafter referred to as Way2Wealth) and has taken reasonable care to achieve and maintain independence and objectivity in making any recommendations.

It is confirmed that the author of this report has not received any compensation from the companies mentioned in the report in the preceding 12 months. Our research professionals are paid in part based on the profitability of Way2Wealth, which include earnings from other business. Neither Way2Wealth nor its directors, employees, agents or representatives shall be liable for any damages whether direct or indirect, incidental, special or consequential including lost revenue or lost profits that may arise from or in connection with the use of the information contained in this report.

This report is for the personal information of the authorized recipient and does not construe to be any investment, legal or taxation advice to you. Way2Wealth is not soliciting any action based upon it. Nothing in this research shall be construed as a solicitation to buy or sell any security or product, or to engage in or refrain from engaging in any such transaction. The contents of this material are general and are neither comprehensive nor appropriate for every individual and are solely for the informational purposes of the readers. This material does not take into account the specific objectives, financial situation or needs of an individual/s or a Corporate/s or any entity/s.

This research has been prepared for the general use of the clients of the Way2Wealth and must not be copied, either in whole or in part, or distributed or redistributed to any other person in any form. If you are not the intended recipient you must not use or disclose the information in this research in any way. Though disseminated to all the customers simultaneously, not all customers may receive this report at the same time. Way2Wealth will not treat recipients as customers by virtue of their receiving this report. The distribution of this document in other jurisdictions may be restricted by the law applicable in the relevant jurisdictions and persons into whose possession this document comes should inform themselves about, and observe any such restrictions.

The report is based upon information obtained from sources believed to be reliable, but we do not make any representation or warranty that it is accurate, complete or up to date and it should not be relied upon as such. Way2Wealth or any of its affiliates or employees makes no warranties, either express or implied of any kind regarding any matter pertaining to this report, including, but not limited to warranties of suitability, fitness for a particular purpose, accuracy, timeliness, completeness or non-infringement. We accept no obligation to correct or update the information or opinions in it. Way2Wealth or any of its affiliates or employees shall not be in any way responsible for any loss or damage that may arise to any person from any inadvertent error in the information contained in this report. The recipients of this report should rely on their own investigations. In no event shall Way2Wealth be liable for any damages of any kind, including, but not limited to, indirect, special, incidental, consequential, punitive, lost profits, or lost opportunity, whether or not Way2Wealth has advised of the possibility of such damages.

This material contains statements that are forward-looking; such statements are based upon the current beliefs and expectations and are subject to significant risks and uncertainties. Actual results may differ from those set forth in the forward-looking statements. These uncertainties include but are not limited to: the risk of adverse movements or volatility in the securities markets or in interest or foreign exchange rates or indices; adverse impact from an economic slowdown; downturn in domestic or foreign securities and trading conditions or markets; increased competition; unfavourable political and diplomatic developments; change in the governmental or regulatory policies; failure of a corporate event and such others. This is not an offer to buy or sell or a solicitation of an offer to buy or sell any security or instrument or to participate in any particular trading strategy. No part of this material may be copied or duplicated in any form by any means or redistributed without the written consent of Way2Wealth. In no event shall any reader publish, retransmit, redistribute or otherwise reproduce any information provided by Way2Wealth in any format to anyone. Way2Wealth and its affiliates, officers, directors and employees including persons involved in the preparation or issuance of this report may from time to time have interest in securities / positions, financial or otherwise in the securities related to the information contained in this report.

